Wireless Independence Now

An Overview of Smartphone Accessibility Features

Kendra Ragsdale, AT&T Manager of Outreach & Compliance

Ben Lippincott, Wireless RERC Project Director Industry and Consumer Outreach

© 2016 AT&T Intellectual Property. All rights reserved. AT&T, Globe logo, Mobilizing Your World and DIRECTV are registered trademarks and service marks of AT&T Intellectual Property and/or AT&T affiliated companies. All other marks are the property of their respective owners.









- General Questions
- What is Accessibility
- iOS and Android Accessibility Features
- Assistive and Accessibility Apps
- Accessibility Resources





Questions for the Group

- What type of phone or tablet do you have?
- What do you like about your device?
- What do you not like about your device?
- How did you choose your device?





Accessibility – what does that mean?

- Wireless accessibility is the ability to access and benefit from mobile phones and tablets.
- Accessibility means that a product, device, service, or environment is available and usable to as many people as possible.



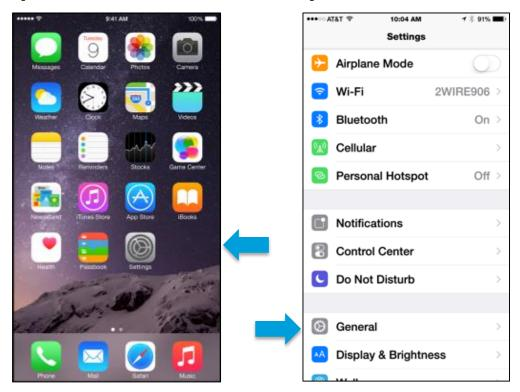


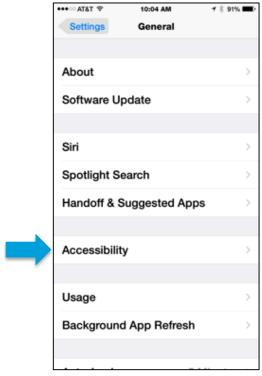
Demonstration of iOS & Android Accessibility Features





Apple Accessibility Features

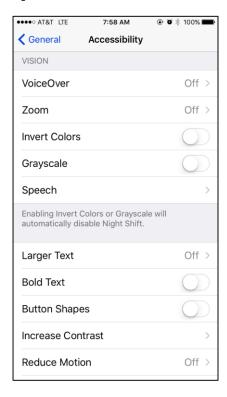


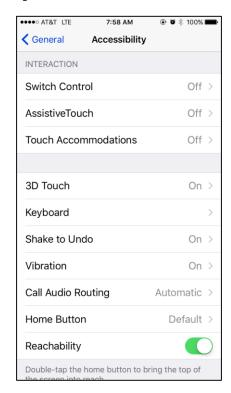


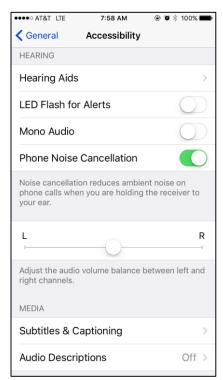




Apple Accessibility Features







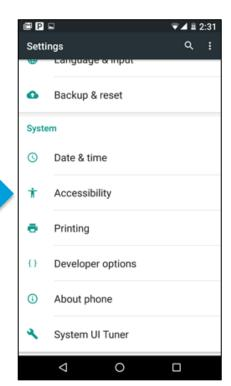




Android Accessibility Features





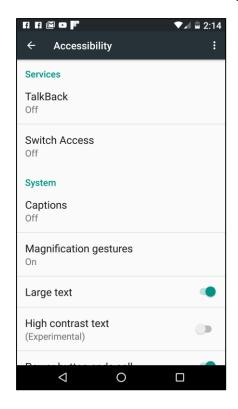


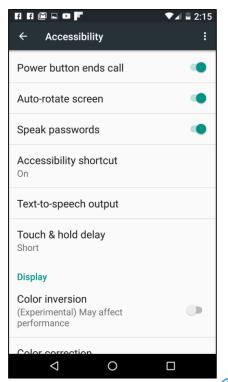






Android Accessibility Features









Accessibility Features Helpful for Everyone

Apple Devices (iPhone/iPad):

- Siri Voice Control
- Accessibility Shortcut

Android Devices (LG, Samsung, HTC Phones/Tablets):

- Google Now and Ok Google Voice Control
- Accessibility Shortcut





Apple: Siri – Voice Control



Press and hold the Home button or say, "Hey Siri!"



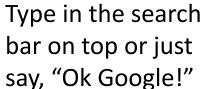






Android: Ok Google – Voice Control



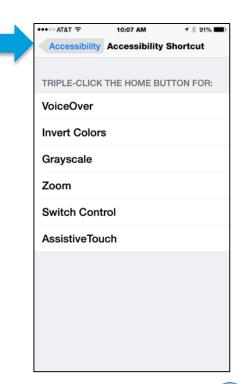






Apple: Accessibility Shortcut

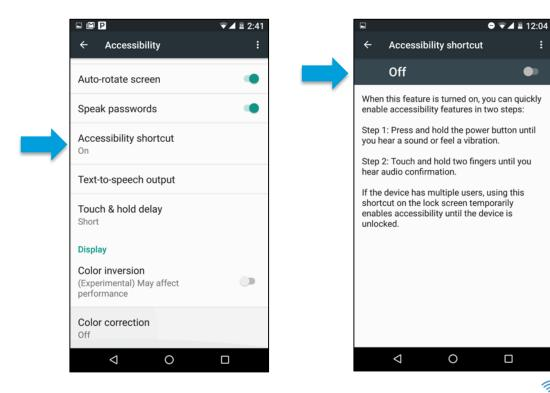








Android: Accessibility Shortcut







Accessibility Features for People who have Difficulty Using their Hands

Apple Devices (iPhone/iPad):

- Touch Accommodations
- Assistive Touch
- Switch Control
- Dictation
- Keyboard Shortcuts
- Swype (3rd Party \$0.99 app)
- Apple Pay

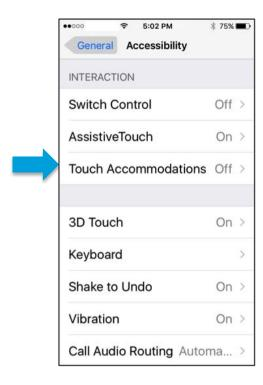
Android Devices (LG, Samsung, HTC, Motorola Phones/Tablets):

- Assistant Menu (Samsung)
- Switch Access (Samsung)
- Dictation
- Swype
- Android Pay

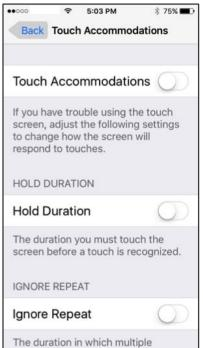


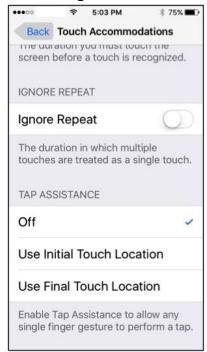


Apple: Touch Accommodations



Touch Accommodations Settings









Apple: Assistive Touch

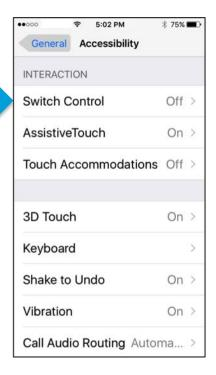








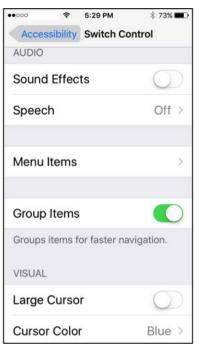
Apple: Switch Control





Switch Control Settings

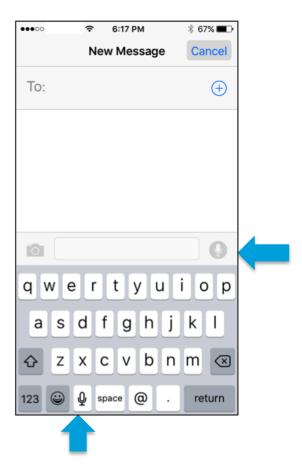








Apple: Dictation



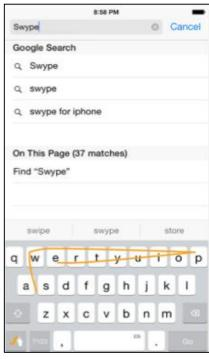




Apple: Keyboard Shortcuts, Swype



Swype







Apple: Wallet & Pay







Android: Assistant Menu (Samsung only)

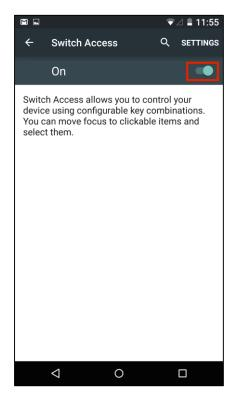


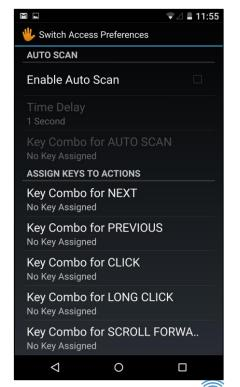






Android: Switch Access (Samsung only)

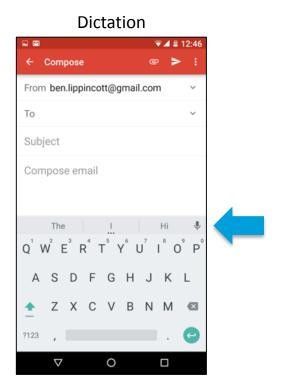


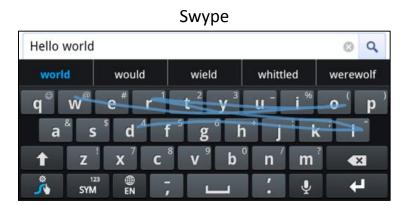






Android: Dictation, Swype










Android: Pay













Parking Mobility





Highly
 customizable
 timer that
 notifies you of
 weight shifts,
 bio-breaks, or
 to take meds

- Report disabled parking abuse to your city in less than two minutes
- Setup your
 Android
 keyboard so
 that it works
 best for you.

 Simplifies user interface of homescreen and app pages

Examples of Apps for Dexterity





Accessibility Resources

- AT&T Accessibility (download presentations) <u>att.com/accessibility</u>
- AT&T Digital You <u>digitalyou.att.com</u>
- AT&T National Center for Customer with Disabilities Voice: 1-866-241-6568;
 TTY: 1-866-241-6567
- AT&T for Disability and Aging for Wireline Services Voice: 1-800-772-3140;
 TTY: 1-800-651-5111
- Wireless RERC wirelessrerc.org
- LiveWell RERC <u>livewellrerc.org</u>
- FCC Accessibility Clearing House <u>ach.fcc.gov</u>
- Global Accessibility Reporting Initiative (GARI) gari.info





Thank You!

If you have any questions, contact:

- Ben@imtc.gatech.edu
- 404-894-7034



